## Value / Power

- Programmable Power, Low Cost Cost effective solution for wide range of AC power tests
- 2000 VA Output Power Capable of handling most single phase applications
- 16 Hz to 5000 Hz Frequency Range Commercial, Military and Avionics applications
- High Peak Current Capability Drives a wide variety of non-linear loads
- Precision Measurements Accurately measures TRMS Volt, TRMS Current, Peak Current, Crest Factor, Real Power and Power Factor
- Remote Control IEEE-488 and RS232C Interface for automated test applications. Includes Windows™ operating software

#### **Compact AC Power**

Offering simple rotary front panel controls, the 2001RP programmable AC power source is ideally suited for a wide range of applications.

Selectable input voltage ranges allow this product to be used anywhere in the world to provide a convenient source of variable utility power for the testing and evaluation of domestic and commercial equipment. All common line voltage and frequency combinations are covered.

In addition, the frequency range extends to 5000 Hz, making these products ideal for commercial and defense avionics applications.

Accurate measurement functions are available as an option to eliminate the need for external test equipment in many test setups. Voltage, current, peak current, power, and power factor can be read directly on the large LCD display or over the bus. Overload protection is provided standard using a programmable current limit function

#### Easy To Use Controls

Front panel digital rotary encoders are used to set voltage and frequency. These controls have an analog feel, with the precision and reliability of digital circuits. Settings and measurements are read directly on the large, high contrast LCD displays.

Dual output voltage ranges of 150 Vrms L-N and 300 Vrms L-N, provide maximum current at the required voltage.

The output frequency can be varied from 16 Hz up to 5000 Hz to cover commercial, avionics and defense power applications.

#### **Product Development**

The precise voltage regulation and wide frequency range of the 2001RP, combined with its easy to use front panel, make it a great general purpose Lab AC source. Built in measurements may be added (option -OP1) to extend the units usefulness for design applications of AC powered products.

## Affordable AC Power Solutions Model 2001RP



Model 2001RP

#### **Quality Control**

For product quality test applications, the 2001RP can be used to simulate line conditions found anywhere in the world. This ensures products destined for export will operate as designed.

#### **Avionics Applications**

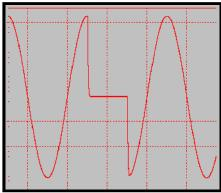
As an affordable and reliable source of 400 Hz AC power, the 2001RP is well suited for commercial and defense avionics applications. A special Avionics version (-AV option) is available which offers reduced weight and increased output current at 115  $V_{\text{PMS}}$ .

#### **Functional Design**

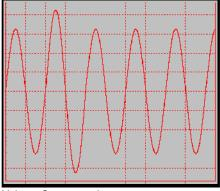
The small form factor and low weight of the 2001RP make it convenient to use in a variety of locations. Removable rubber feet protect the work surface if the unit is used in a bench top mode. The 5.25 inch height saves valuable rack space when used in a rack and stack system.

www.valuetronics.com

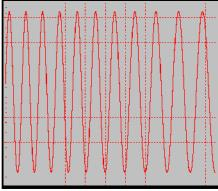
# 2001RP - For Easy Transient Programming



Drop transient causes output voltage to drop to zero for a user specified period



Voltage Surge transient causes output voltage to surge.



Frequency Sweep transient causes the output frequency to change at a user specified rate.



Voltage Sweep transient causes output voltage to change at a programmed rate.

## Extensive Transient Control<sup>1</sup>

With the addition of the remote control interface option, RP Series units are capable of producing transients with a high degree of user programmability. Setting up transient programs is facilitated by a Windows<sup>™</sup> Graphical User Interface program that allows amplitude, frequency and event duration to be programmed from a PC. Time resolution is 1 ms (0.001 sec) with a minimum time interval ranging from 1 to 40 ms, depending on the transient type. Maximum transient time intervals are 9999 seconds. Transient programming allows the effects of common line disturbances such as voltage surges, sags, drop-outs and frequency fluctuations on the unit under test to be evaluated.

### **Precision Measurements**

For bench or automated test equipment (ATE) applications, the 2001RP can be ordered with the -OP1 option, offering both IEEE-488 and RS232C remote control interfaces as well as extended measurements. These measurements are available from the front panel and over the bus. The 2001RP uses closed case calibration for both output and measurement calibration, lowering cost of ownership.

## **SCPI Protocol Programming Commands**

All functions of the 2001RP are programmable over the available IEEE-488 or RS232C interface. For example, the following tasks can be performed over the bus:

- Set voltage to any level
- Change frequency
- Generate voltage dropouts, sags or surges
- Measure TRMS current, peak current, crest factor, TRMS voltage, true power, apparent power and power factor
- · Recall eight complete instrument setups from non-volatile memory
- Adjust current limit value
- · Lock the front panel to prevent operator interference
- Switch between high and low voltage range
- Drop output voltage at specific phase angles for specified durations

### **Application Software**

Windows<sup>™</sup> application software is included with the -OP1 option package. This easy to use graphical interface program provides complete control over all instrument functions using the RS232C or IEEE-488 interface. With

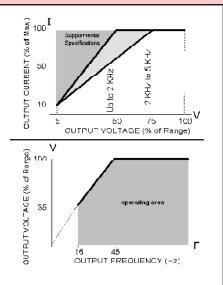
enhanced capabilities such as output sequencing, data logging and transient g e n e r a t i o n, many applications can be addressed without the need to write software.

P/RP AC Source GUI	Model - 2001RP	
<u>File System Uutput Me</u>	asurements <u>Applications</u> <u>H</u> elp	
	р 🗛 🞴 🔋	
-Front Panel Controls:		Measurements:
⊻otts —	J [120.0	120.0 V 1082.4 W
Fr <u>e</u> q	400.0	12.010 Arms 0.771 PF
<u>C</u> urLim	12.0	29.987 Apk 2.49 CF
- <u>R</u> ange:		Registers:
○ 300 ∨ ○ 150 ∨		Recall Exec.
- Fro <u>n</u> t Panel:	Front Panel Displays:	
Locked	Peak Current	M California Instruments
Ready	1/	7/99 2:22 PM Simulation

Free Windows™ Graphical User Interface software included with option package OP1.

### California Instruments

Total Customer Satisfaction is the goal of all California Instruments' employees. It is the driving force behind everything we do. This not only affects the product that you purchase from California Instruments, but everything about your interface with the company. Our applications engineers are ready to assist you with your AC power application. With over 35 years of experience designing and building precision AC power supplies, chances are we can meet your needs and exceed your expectations. The same dedication to customer satisfaction you will find in our applications group also permeates our modern manufacturing facility where our products are carefully built. No unit leaves our factory without being thoroughly tested to ensure quality, reliability and conformance to specifications.



# **Specifications**

Parameter		2001RP	Unit
	s (with -OP1 option)	Programmable Digital Encoders dual 4 digit LCD's 1 (8)	
Output AC Power Load Connection		2000 ear panel terminal block rsal front panel sockets	VA
Voltage High range / Low r Accuracy Resolution Load Regulation Line Regulation T.H.D. (into a resistive load) Output Noise	ange 16 Hz - 100 Hz 100 Hz - 5000 Hz remote sense 10 % Line change 16 Hz - 100 Hz 100 Hz - 5000 Hz	0 - 300 / 0 - 150 ± 0.1 ± 0.2 0.1 ± 0.1 ± 0.1 ± 0.02 0.5 typ./ 1.0 max. 1.0 typ./ 2.0 max. < 0.1 typ.	V RMS % FS % FS V % FS % FS % % V RMS
Frequency Range Accuracy Resolution Current (see I-V ra	(see V-F rating chart) 16.00 Hz - 80.00 Hz 80.1 Hz - 800.0 Hz 800 Hz - 5000 Hz ating chart)	16 - 5000 ± 0.02 0.01 0.1 1	Hz % Hz Hz Hz
RMS Current Peak Current Protection	High / Low V range High / Low V range	6.7 / 13.4 22.2 / 44.5	A RMS A
Adj. Current limit Over Temperature Over Voltage	Resolution Modes Const	0.1 . Current or Const. Volt $\sqrt[]{}_{\sqrt[]{}}$	A RMS
Connection Line Voltage Line Current Line Frequency Holdup Time Isolation		ar panel terminal block - 127 V or 187 - 253 V < 30 47 - 440 10 ut 1350 / 2200	V RMS A RMS Hz MS V
Measurements (* Requi Current	res Option -OP1) Range Low /High Accuracy	4.000 / 15.00 0.2 % FS + 0.3 % rdng	A RMS
Peak Current*	Resolution Range Low /High Accuracy Resolution	0.001 / 0.01 12.00 / 50.0 0.5 % FS + 0.5 % rdng 0.01 / 0.1	A rms A A
Voltage*	Range	0 - 300 .1 % FS + 0.05 % rdng 0.1	V RMS V RMS
Power*	Range Low / High Accuracy Resolution	800 / 2000 0.5 % FS 0.2	w w
Power Factor*  Remote Control (* Requi	Range Resolution res Option -OP1)	0.00 - 1.00 0.01	
Interface* Remote Inhibit*	IEEE Functions RS232C settings Command Language Output shut down	RS232C and IEEE-488 SH1, AH1, T8, L3, RL2 19200,8,n,1 SCPI TTL in, active low	BNC
Function Strobe* Physical Dimensions Weight (net)	On V or F change HxWxD HxWxD	TTL out, active low 5.25 x 19 x 22 133 x 483 x 560 73 / 33	BNC inches mm lbs / kg
Vibration and Shoo Temperature	Operating Storage	ned to meet NSTA-1A 0 to 40 - 40 to + 85	° C ° C

www.Waluetroffics.comarts

Note: Specifications shown are valid over an ambient temperature range of 25°±5°C.

#### **Remote Control Option**

The 2001 RP can be ordered with option package 1 (-OP1) to add a combined RS232C and IEEE-488 remote control interface. Front panel and bus measurements are included with this option.

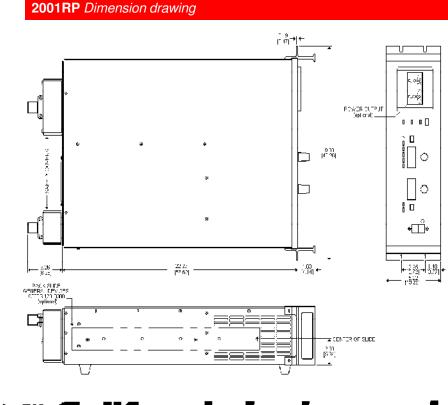
#### **Ordering Information**

#### Models:

2001RP 2000 VA rack-mount AC Source

#### **Options:**

- -AV Avionics version.
- -L22 Locking knobs
- -LZ Low output impedance version,  $Zo < 100 \text{ m}\Omega$ . -OP1
  - Option package 1:
  - Measurements • IEEE-488 / RS232C Interface and GUI software
  - Remote Inhibit input
  - Function Strobe output
- -SKT Universal front panel
- mounted output socket -RMS **Rack Mount Slides**



## Supplied with:

- Instruction / Programming Manual
- Windows<sup>™</sup> Graphical User Interface (with -OP1 option)
- RS232C Serial Cable (with -OP1 option)



#### Lower Power Models

For applications requiring less than 2000 VA of output power, models 801RP and 1251RP offer lower power levels at reduced cost. These models are housed in a 3.5 inch high rackmount enclosure and require even less rack height than the 2001RP. Refer to the 801RP/ 1251RP data sheet for details.



### Portable AC Sources

For mobile or bench top applications, 1000 VA and 1250 VA portable AC power sources are available as well. The 1001P and 1251P offer programmable AC power from 16 Hz to 500 Hz at 1000 VA and 1250 VA respectively. For applications that only require fixed voltage and frequency settings, the 1001WP frequency converter provides push button selection of nominal 50 or 60 Hz and 100V, 115V, 220V, 230V and 240 V settings. Refer to the P and WP Series data sheet respectively for details.

#### **Customer Support**

For technical support and service, or to discuss your AC power application needs, contact California Instruments Corp. or your local representative.

#### CE Mark

The 2001RP has been fully tested for compliance with all applicable CE Mark requirements.

**Contact California Instruments:** Toll-Free: 800-4AC-POWER 800-422-7693 FAX: 858-677-0940 Email: sales@calinst.com Web page: http://www.calinst.com

California Ins 9689 Towne Centre Drive, San Diego, CA 92121-1964 (858) 677-9040

© Copyright 1999, California Instruments Corp.

www.valuetronics.com

Specifications subject to change without notice

FAX: (858) 677-0940 Printed in the USA. 2001RPDS 12/99